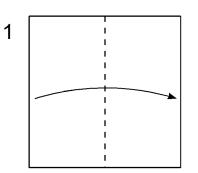
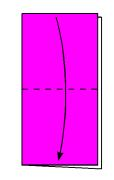
Four Squares Puzzle Solution


This puzzle can be solved in just five folds.



1. Fold in half sideways.

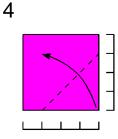


2. Fold in half downwards



3

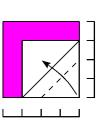
3. Flatten the layers so that all the outside edges line up.



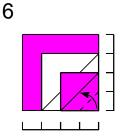
4. Fold the front layer inwards as

5

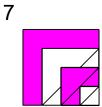
2



5. Fold the second to front layer inwards as shown.



6. Finally fold the second to back layer inwards as well.



7. The Four Squares puzzle has been solved in just five folds.

Many other intriguing puzzles that are set and solved by folding paper can be found in David Mitchell 's book Paperfolding Puzzles ISBN 978-0-9534774-5-6 which can be purchased through the online shop at www.origamiheaven.com or at good online bookseller.

Copyright David Mitchell 2015 www.origamiheaven.com